





#### Introduction

The aspiration of Agenda 2030 (SDG 3) and Goal 3 of Agenda 2063 call for ensuring healthy lives and promoting the well-being at all ages to which Uganda is assents to.

Uganda aspires to see her citizens enjoying a high quality standard of living by improving the health status as highlighted in the Uganda Vision 2040.

The NDPIII (2020/21 –2024/25) guides the nation in delivering the aspirations articulated in Uganda Vision 2040.





#### Introduction

- The mission of Uganda's health sector is "to provide high quality and accessible health services to all people in Uganda, including addressing broader determinants of health to attain socio-economic development and prosperous life".
- The NSDS 2021 sought to measure achievements made by the health sector in striving to achieve its mission.





#### Introduction

This Presentation summaries key findings on the;

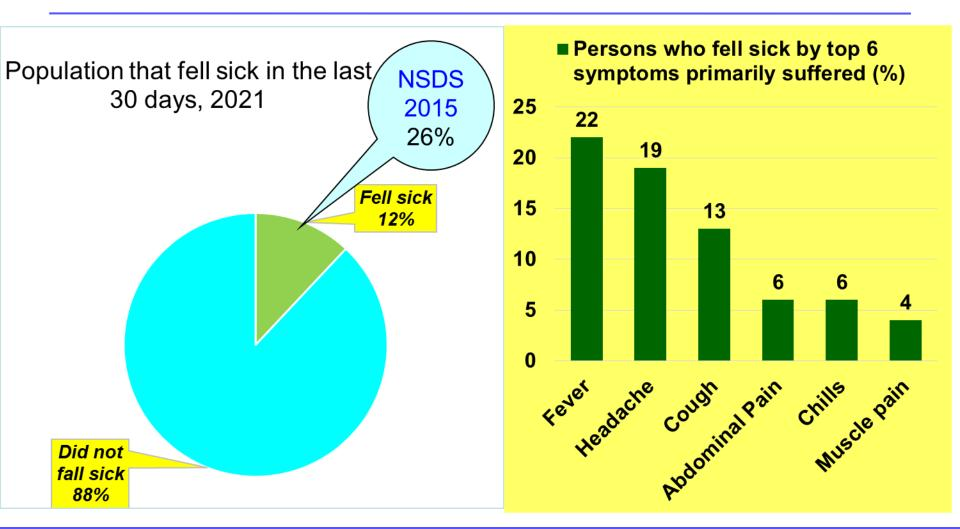
- Health status of household members in the 30 days preceding the survey,
- household access to and utilization of health services and household members' perceptions on the adequacy of health services.

 Information from the health care service providers that served the communities.



#### Incidence of Sickness

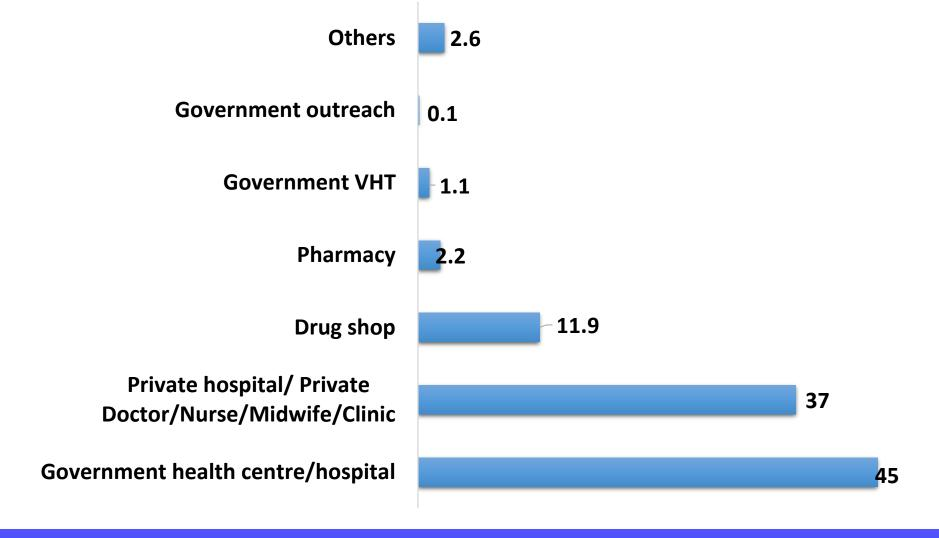






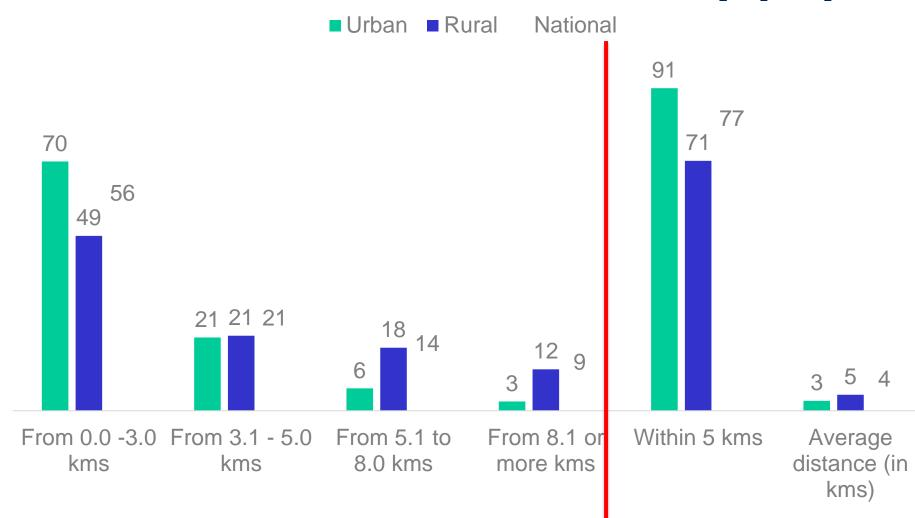


### Place of first consultation (%)





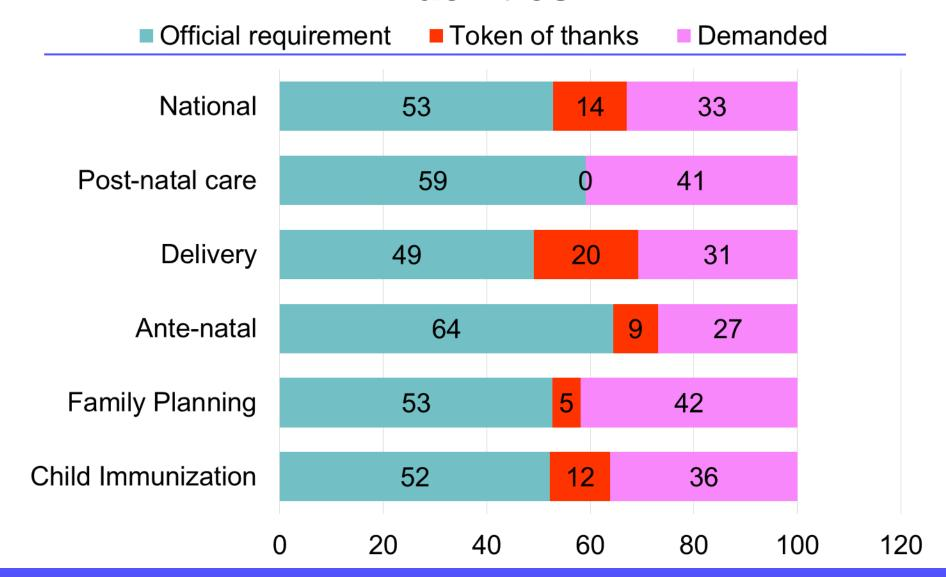
# Distance to the nearest Government health facility (%)



# Median distance to the nearest Government health facility (%)

	Government Health Facility		
	2008 NSDS	2015 NSDS	2021 NSDS
Urban	3.8	2	2.4
Rural	5.9	3.2	3.2
Overall	5.7	3	3

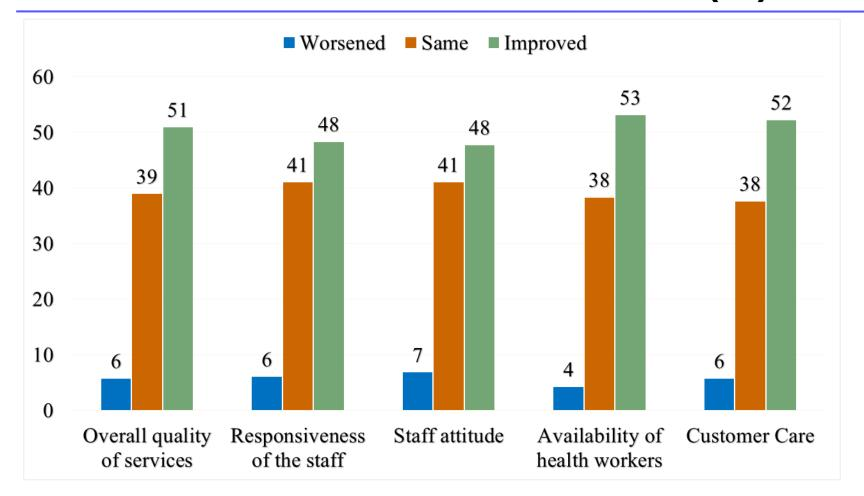
#### Rayment For Health services in Government facilities







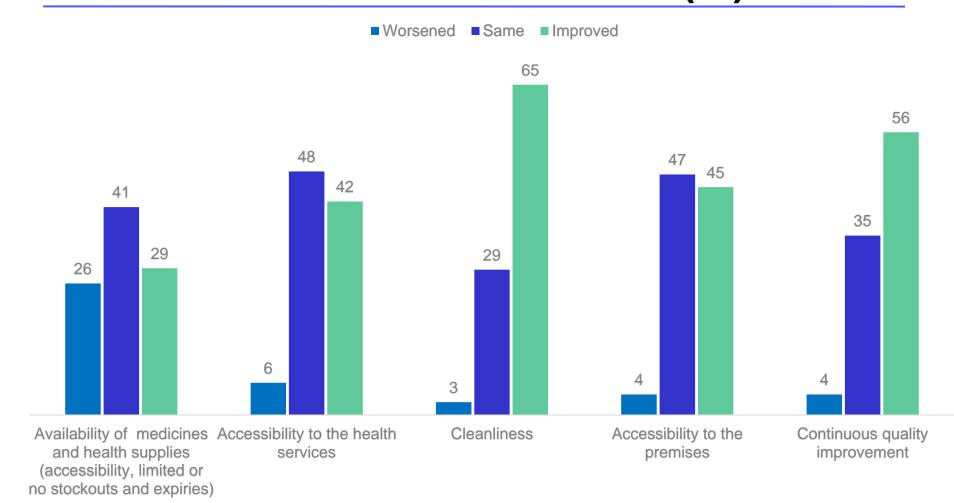
## Households' rating of services in Government health facilities (%)











### Summary of findings - Health

- One in every ten persons (12 %) reported an illness in the 30 days prior to the date of the interview which is a decline from 26 % in 2015. Fever (22%) and headaches (19%) were the most reported symptoms.
- Eight in every ten persons (87 %) sought health care when they fell sick.
- 45 % sought care from government health facilities (33% from a health center and 12% from a hospital) which is a decline from 50 % in 2015.
- Average distance to a government health facility was 5 kilometers.





#### **Summary of findings**

- Non-availability of medicines and supplies was the greatest concern among users of government health facilities was (89% in health centers and 90% in hospitals).
- 16 % of the persons that sought care from a government health facility paid for the service.
- 73 % were satisfied with the services offered in government health facilities.
- 96% of the women aged 15-49 years required the family planning services however (19 %) used it.





#### **Summary of findings**

- 26 % of children aged less than five required immunization services which was a reduction from 40 % in 2015, of these 98% got immunized.
- The need for antenatal care services was 14 % and 98 % was met.
- Regarding COVID 19 SoPs, about two thirds (62%) of the population washed their hands with soap more often than before.
- 12 % of the population wore a mask all the time, 11% did not wear a mask at all while three % did not go out in the public during the seven days preceding the survey





#### FOR MORE INFORMATION CONTACT

#### **Physical Location**

Head Quarter offices	<b>Branch Office</b>	Regional Offices
Statistics House Plot 9,	UBOS. Plot 10 - 11,	Mbarara District
Colville Street	Airport Road,	Gulu District
P.0.Box 7186 Kampala – Uganda	P.O. Box 13, Uganda, Entebbe ;	
Telephone: +256	Telephone: +256 414	
414 706000	320741	





www.ubos.org



+256 750747176



ubos@ubos.org



UbosUg



Uganda Bureau of Statistics



UbosUg



@StatisticsUg











**Follow UBOS**