

KEY FINDINGS

Presented by:







Dissemination Workshop Held at Sheraton Hotel, Kampala District 8th September 2023

TABLE OF CONTENTS

- 1. Main objectives
- 2. Uganda DHS series
- 3. UDHS sub regions
- 4. Sample Design
- 5. UDHS tools
- 6. Pretest and main survey training
- 7. Fieldwork and data Processing
- 8. Data editing, analysis and report writing
- 9. Peer Review
- 10. Results of Household and Individual Interviews



MAIN OBJECTIVE


2022 Uganda Demographic Health Survey

To provide current estimates on

MARRIAGE



FAMILY PLANNING



SEXUAL ACTIVITY



MATERNAL AND CHILD HEALTH



DOMESTIC VIOLENCE



CHILDHOOD & MATERNAL MORTALITY



NUTRITION



MALARIA



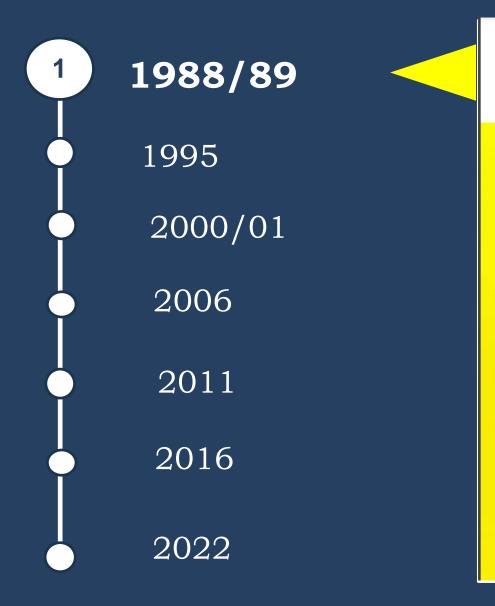
CHILD LABOR/DISCIPLINE



HIV/AIDS







Uganda

Demographic and Health Survey 1988/1989




@DHS

Demographic and Health Surveys Institute for Resource Development/Macro Systems, Inc.




1995








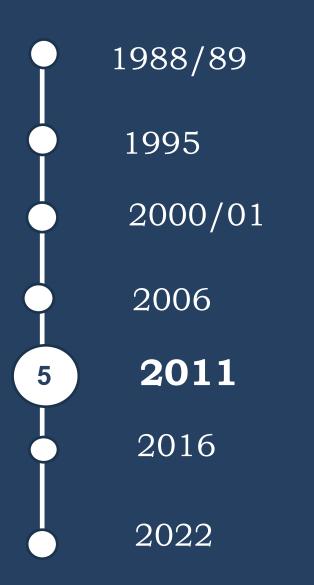













Uganda



Demographic and Health Survey

2011





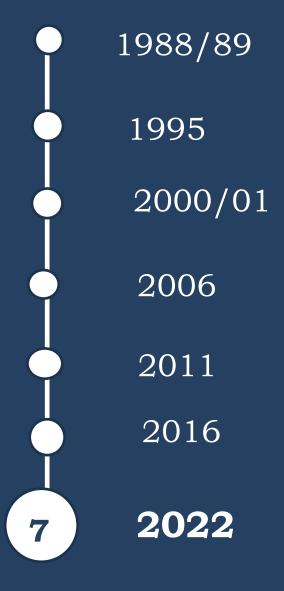
Uganda



Demographic and Health Survey

2016





UDHS 2022

- **7th** in the series;
- health survey conducted as part of the DHS program.

It is designed to provide estimates at the national level, for urban and rural areas, and for most indicators for the 15 statistical regions of the country.



2022 Uganda Demographic Health Survey

South Central

- Butambala,
- Gomba,
- Mpigi,
- Bukomansimbi,
- Kalangala,
- Kalungu,
- Lwengo,
- Lyantonde,
- Masaka,
- Rakai,
- Sembabule,
- Wakiso

North Central

- Buikwe,
- Buvuma,
- Kayunga,
- Kiboga,
- Kyankwanzi,
- Luwero,
- Mityana,
- Mubende,
- Mukono,
- Nakaseke, Nakasongola

Kampala

Kampala

2022 Uganda Demographic Health Survey

Busoga

- Bugiri,
- Namutumba,
- Buyende,
- Iganga,
- Jinja,
- Kaliro,
- Kamuli,
- Luuka,
- Mayuge,
- Namayingo

Bukedi

- Budaka,
- Butaleja,
- Kibuku,
- Pallisa,
- Tororo,
- Busia

Bugisu

- Bulambuli,
- Kapchorwa,
- Kween
- Bududa
- Manafwa
- Mbale
- Sironko
- Bukwo

Teso

- Amuria,
- Bukedea
- Katakwi
- Kumi,
- Ngora
- Soroti
- Kaberamaid o Serere

West Nile

Adjumani, Arua, Koboko, Maracha, Moyo, Nebbi, Yumbe, Zombo

Karamoja

- Abim
- Amudat
- Kaabong
- Kotido
- Moroto
- Nakapiripirit
- Napak

Lango

- Alebtong,
- Amolatar,
- Dokolo,
- Lira,
- Otuke,
- Apac,
- Kole,
- Oyam

Acholi

- Agago,
- Amuru,
- Gulu,
- Lamwo,
- Pader,
- Kitgum,
- Nwoya

Bunyoro

Buliisa, Hoima, Kibaale, Kiryandongo, Masindi

Tooro:

Bundibugyo, Kabarole, Kasese, Ntoroko, Kyenjojo, Kamwenge, Kyegegwa

Kigezi:

Kabale, Kisoro, Kanungu, Rukungiri

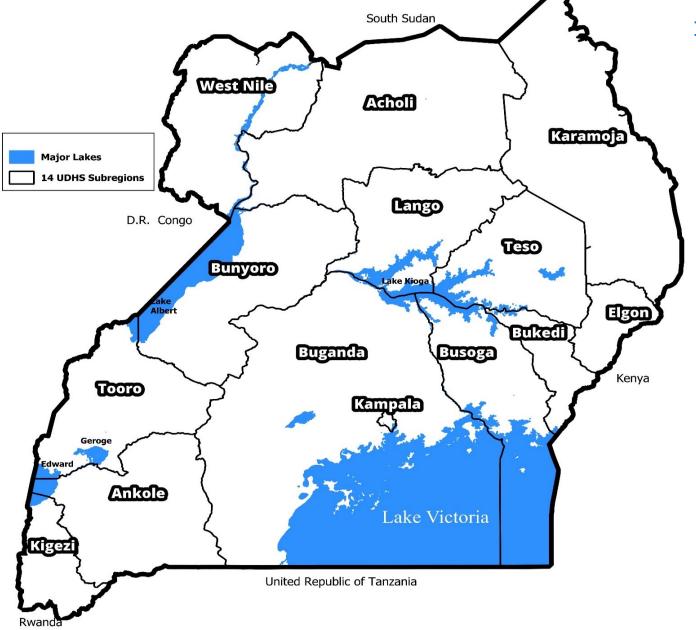
Ankole:

Buhweju, Bushenyi, Ibanda, Isingiro, Kiruhura, Mbarara, Mitooma, Ntungamo, Rubirizi, Sheema



2022 UDHS -15 Subregions

2022 Uganda
Demographic
Health Survey



Sample design



The sampling frame used is of **the**2014 Uganda National
Population and Housing Census
(NPHC).

The sample provides estimates of key indicators for the country as a whole,

for urban and rural areas separately, and each of the 15 sub-regions.



In 2022, Uganda was divided administratively into **136 districts** and **10 cities**. These were stratified into 15 sub-regions.

Cluster (1/2)

- The 2022 UDHS sample was stratified and selected independently in each sub-region in two stages.
- In the first stage, a total of **697 EAs** were selected **(233 EAs** in urban and **464 in rural areas**).
- The resulting lists of households served as a sampling frame for the selection of households in the second stage. **30** households were selected from each cluster.
- In total, a representative sample of **20,631 households** was randomly selected for the 2022 UDHS.

Cluster (2/2)

All women aged 15-49 and men aged 15-54 years who were either usual members of the selected households or visitors who slept in the households the night before the survey were interviewed.

In the sub-sample of households selected for the male survey, water testing was performed. Height and weight information was also collected from eligible women and men, as well as children aged 0-59 months.

A sub-sample of one eligible woman in two-thirds of households and one eligible man in one-third of households was randomly selected to be asked questions about domestic violence.



Household Questionnaire

DHS FIELD TOOLS

Woman's Man's Questionnaire

Demographic
Biomarker

Ouestionnaire

2022 Uganda

• Lists usual members and visitors to identify eligible individuals.

- Basic characteristics per person per household (age, sex, education, etc.)
- Housing characteristics (drinking water source, electricity, material for construction, sanitation facilities, etc.)
- Child labor and discipline
- Water testing
- Salt testing

DHS FIELD TOOLS

2022 Uganda Demographic

Woman's Questionnaire Man's Questionnaire Biomarker Questionnaire

- Background characteristics
- Reproduction, Family planning
- Child, adult and maternal mortality
- Maternal and child health, and nutrition
- Marriage and sexual activity, Fertility preferences
- Husband's characteristics and women's employment
- HIV/AIDS and other STIs, Other adult health issues
- Domestic Violence



DHS FIELD TOOLS

2022 Uganda Demographic

æ

Man's Questionnaire

Biomarker Questionnaire

- Household Woman'sQuestionnaire
- Background characteristics (age, education, literacy, etc.)
- Marriage and sexual activity
- Fertility preferences
- Employment
- HIV/AIDS and other STIs
- Other adult health issues
- Identify individuals for anthropometry and biomarkers

Translated from English to 8 local languages



DHS FIELD TOOLS

2022 Uganda Demographic

Biomarker Questionnaire

Household Questionnaire Woman's Questionnaire

Man's Questionnaire

- 1. Water testing
 - Ecoli
 - Flouride
 - Laboratory testing undertaken by MoWE

- 2. Height and weight measurements;
 - Children under 5 years
 - Women age 15-49
 - Men age 15 54

Pretest and main survey training

Pretest:

- May, 2021 at the Uganda Bureau of Statistics office in Entebbe
- CAPI training was conducted in Kabira Resort Hotel.

Main Survey Training:

- November to December 2021
- 125 fieldworkers (95 females and 30 males) trained
- 25 health technicians recruited and trained on taking height, weight measurements and water testing.



Fieldwork and data Processing

2022 Uganda Demographic Health Survey

- A total of **21** teams were formed each comprising of 1 team leader, 3 female and 1 male interviewer, one health technician, and a driver.
- Data collection took place over a 6-month period, from May, 2022 through December 2022.
- Electronic data files collected on tablets through the CAPI system were received via IFSS at UBOS central office in Kampala.
- Data editing was accomplished with CSPro software.
 Secondary editing and data processing took place from October 2022 and completed in February 2023.



Data editing, analysis and report writing

 The data was edited from the field, a set of validation rules was built into the data capture application

Secondary editing at the office

Peer review of the key indicators

PEER REVIEW TEAM



Organization	Peer Reviewer		Organization	Peer Reviewer
UNFPA	Dr. Fredrick Okwayo		WHO	Dr. Sentumbwe Olive
	Daniel Alemu			Dr. Natseri Nasan
	Florence Tagoola Mpabulungi			Dr. Hillary Kipruto
	Dr. Hassan Eini-Zinab			Dr. Benson Droti
	Muhammad Ali Raza			
	Johnson Lubega Kagugube		UBOS	Helen Nviiri Namirembe
UNICEF	Dr. Moses Sichei			Dr. Vincent Ssenono
	Martin Njoroge			Johnstone Galande
	Arthur Mutesaasira			Daniel Okello
			Brian Wakholi	
				Moses Mbuusi
				Derrick Eranda
				Francis Kayondo
				Lawrence Mukula

OBJECTIVES



- Assess the procedure from raw to final dataset
- Assess the weight calculation procedure
- Assess the data quality
- Assess the quality of key indicators generated from the data
- Quality check for standard errors
- Capacity strengthening of UBOS technicians/experts
- Documenting the process

METHODOLOGY



- Brainstorming and consultative meetings
- Document review and understanding the UDHS data structure
- Data processing and analysis
- Documenting the process and findings

FINDINGS/CONTRIBUTIONS

- This exercise facilitated the acquisition of essential experience and knowledge by UBOS in data processing and result generation
- The team processed and managed raw data to construct the final files, employing the CsPro program
- Survey weights were recalculated for the new dataset
- Data quality underwent assessment through both internal and external checks
- Various computer programs were carefully reviewed and generated to ensure precise estimates
- The methodology and corresponding code for Standard Error of estimates were shared with UBOS
- Knowledge transfer and capacity building

Results of Household and Individual Interviews

2022 Uganda Demographic Health Survey

Results	Urban	Rural	Total
Household interviews			
Households selected	6,864	13,617	20,481
Households occupied	6,702	13,330	20,032
Households interviewed	6,591	13,167	19,758
Household response rate1	98	99	99
Interviews with women age 15-49			
Number of eligible women	6,598	12,479	19,077
Number of eligible women interviewed	6,241	12,010	18,251
Eligible women response rate2	95	96	96
Interviews with men age 15–49			
Number of eligible men	1,980	3,947	5,927
Number of eligible men interviewed	1,726	3,657	5,383
Eligible men response rate2	87	93	91

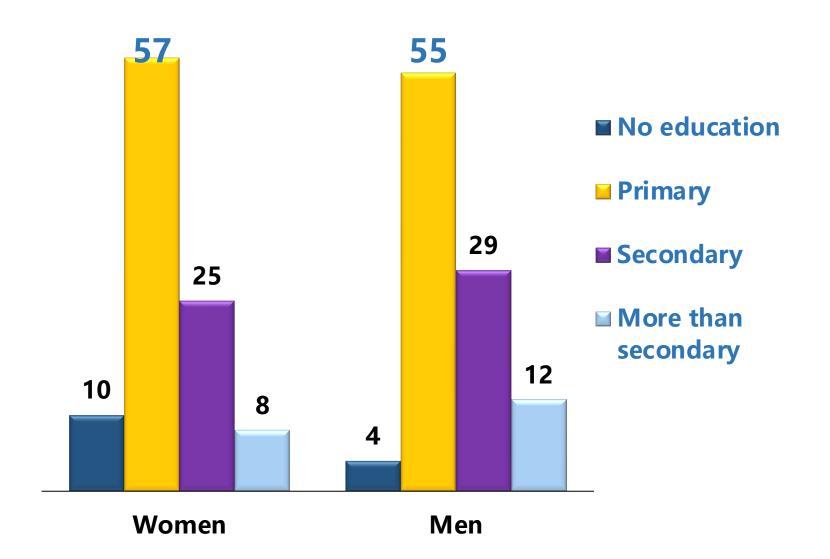


Background:

Households and Respondents



Percent distribution of women emographic and men aged 15-49 Health Survey






FERTILITY AND FAMILY PLANNING

Fertility trends

2022 Uganda Demographic Health Survey

Births per woman for the 3-year period before the survey

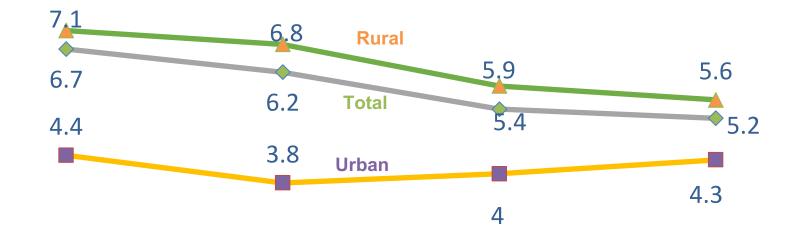




Fertility trends

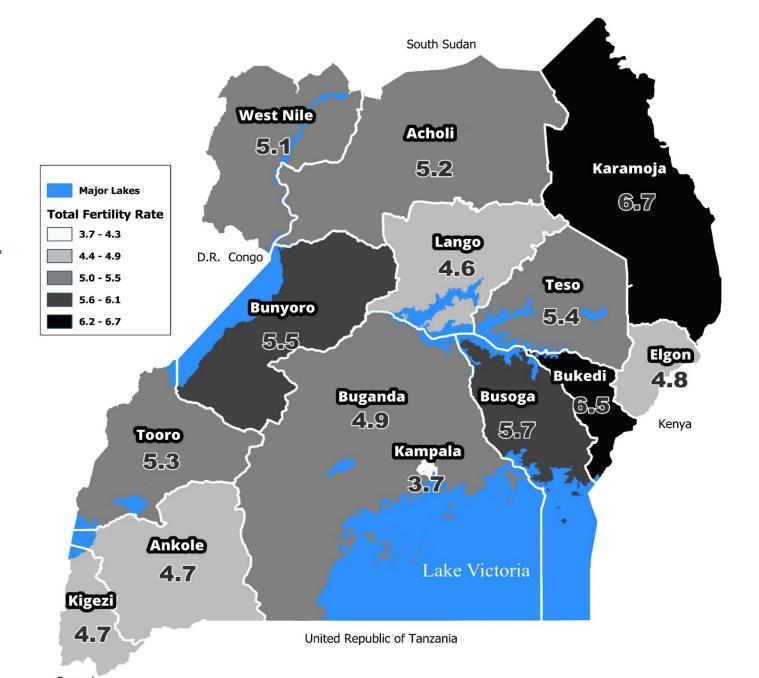
2022 Uganda Demographic Health Survey

Births per woman for the 3-year period before the survey





Fertility by region

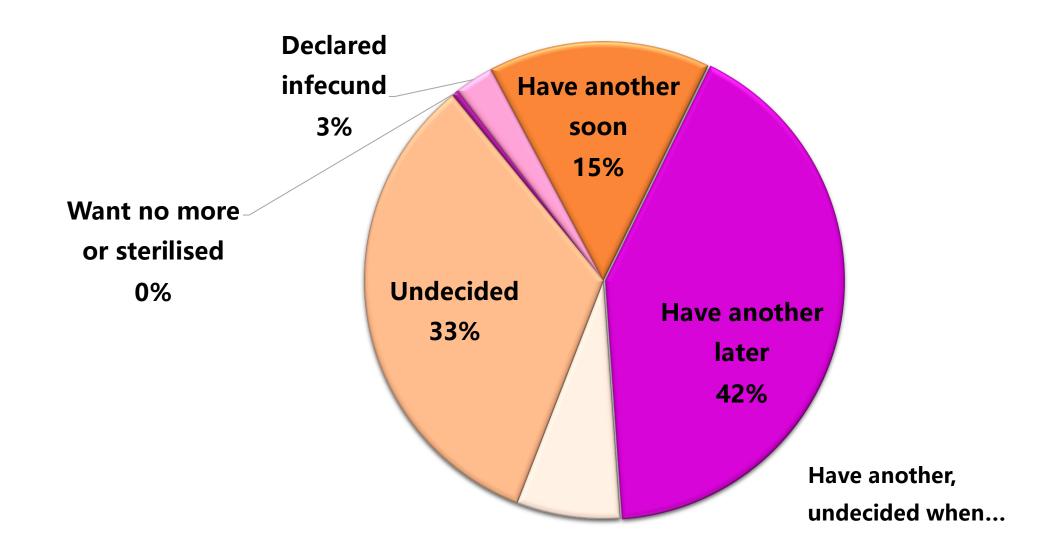




Fertility preferences of married women

2022 Uganda Demographic Health Survey

Percent distribution of currently married women aged 15-49 by desire for children



Teenage childbearing by residence

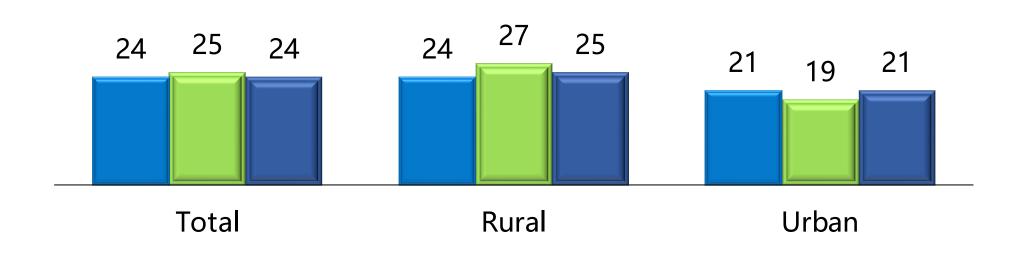
2022 Uganda Demographic Health Survey

Percent of women age 15-19 who are mothers or pregnant with their first child







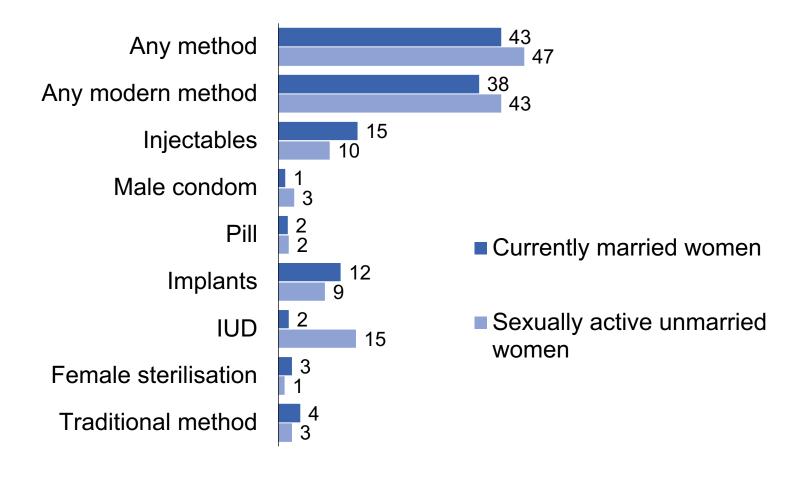




Current use of contraception

Percent of women aged 15-49

Percentage of women age 15-49 currently using a contraceptive method

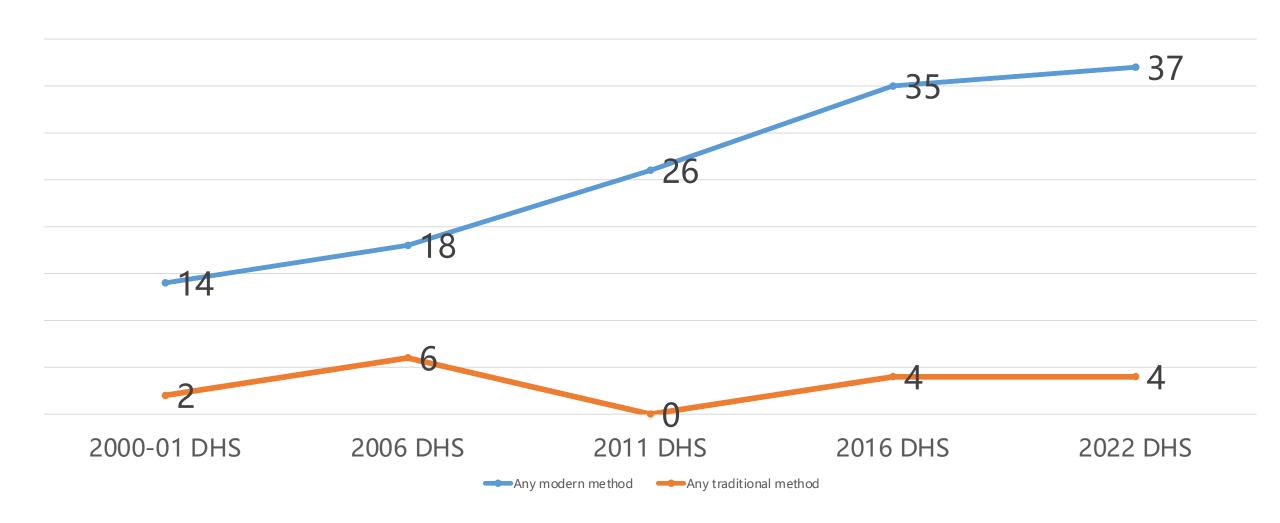




Trends in contraceptive use

2022 Uganda Demographic Health Survey

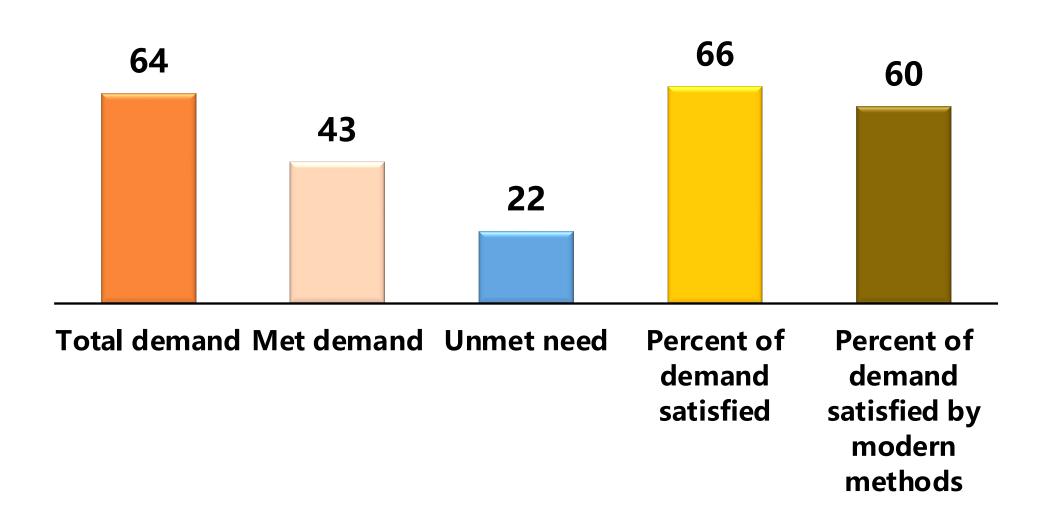
Percent of currently married women age 15-49 who were using any method and those using a modern method of family planning





Demand for family planning

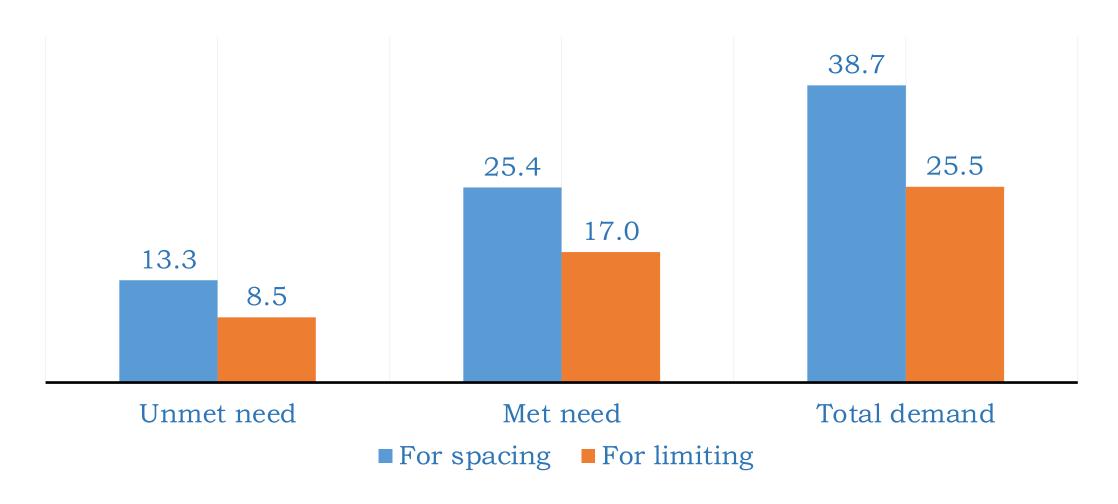
Percent of currently married women age 15-49





Demand for family planning

Percent of currently married women aged 15-49

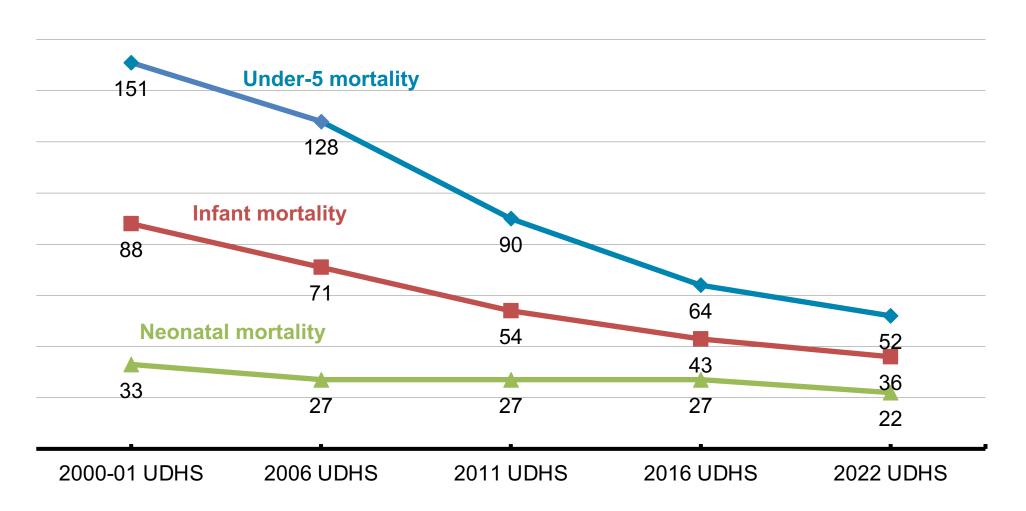




Trends in childhood mortality

2022 Uganda Demographic Health Survey

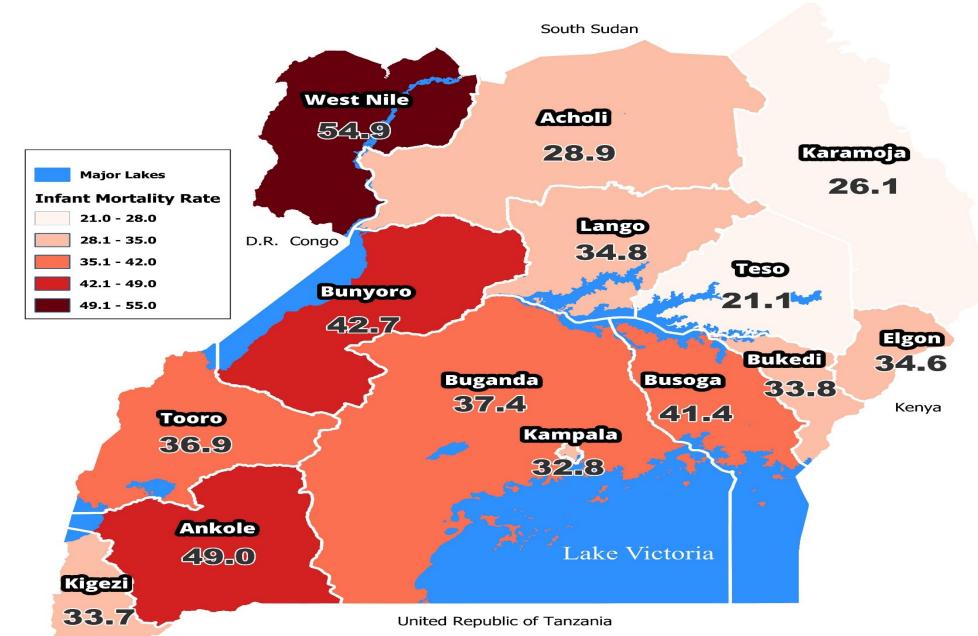
Deaths per 1,000 live births for the 5-year period before the survey





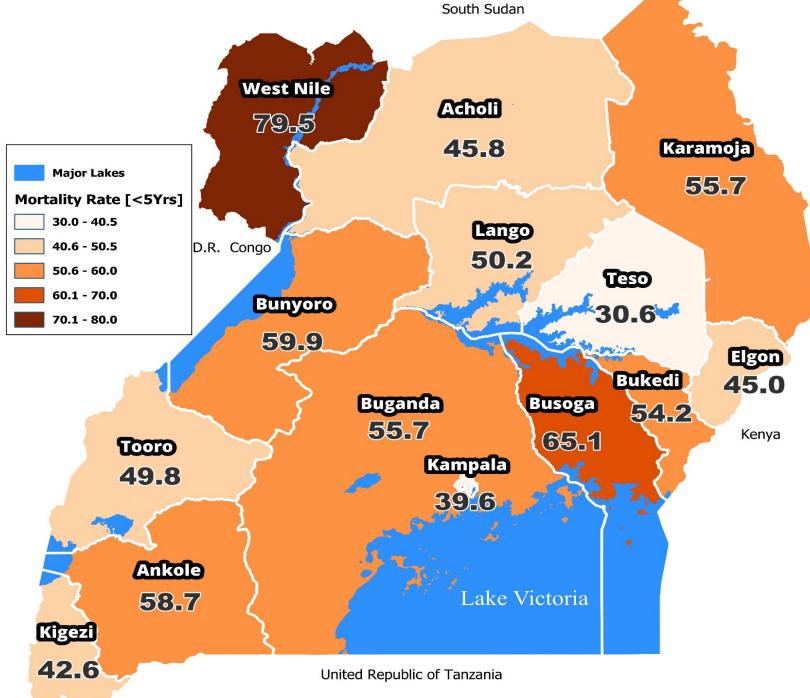
Infant Mortality by region

2022 Uganda Demographic Health Survey



2022 Uganda Demographic Iealth Survey

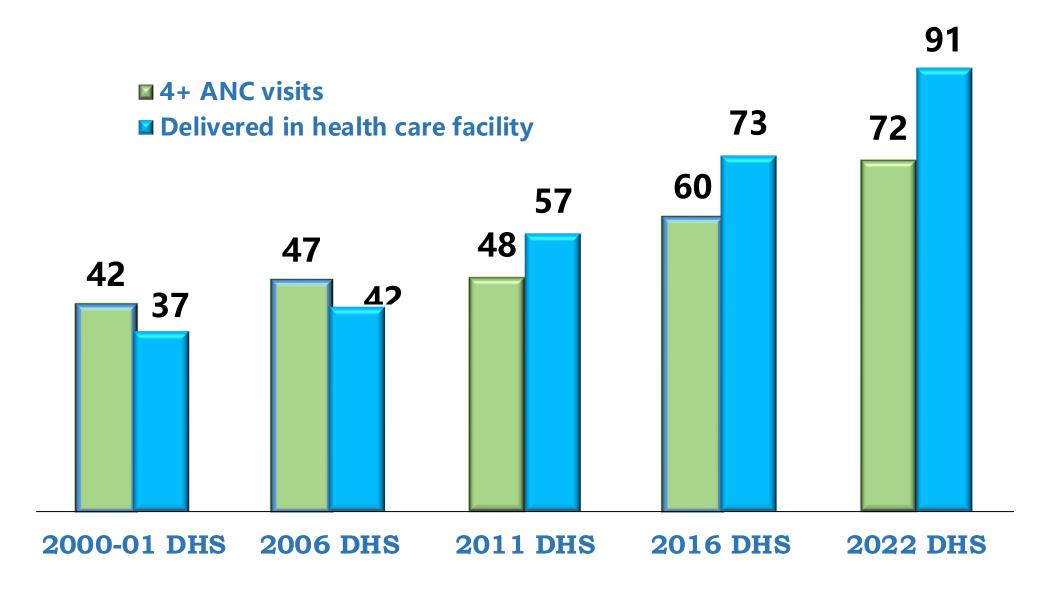




Trends in maternal health

2022 Uganda Demographic Health Survey

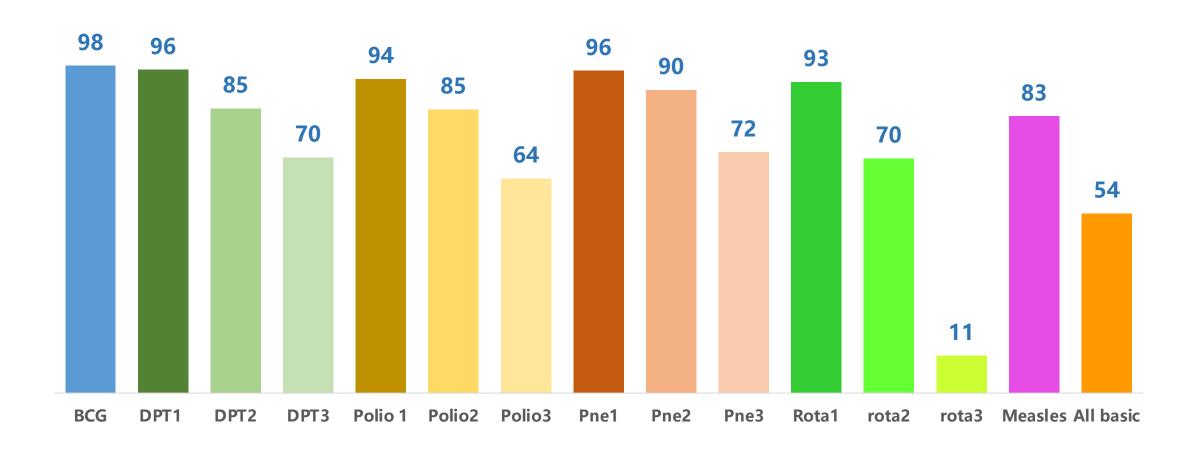
Percent of live births for the 5-year period before the survey



Childhood Vaccinations

2022 Uganda Demographic Health Survey

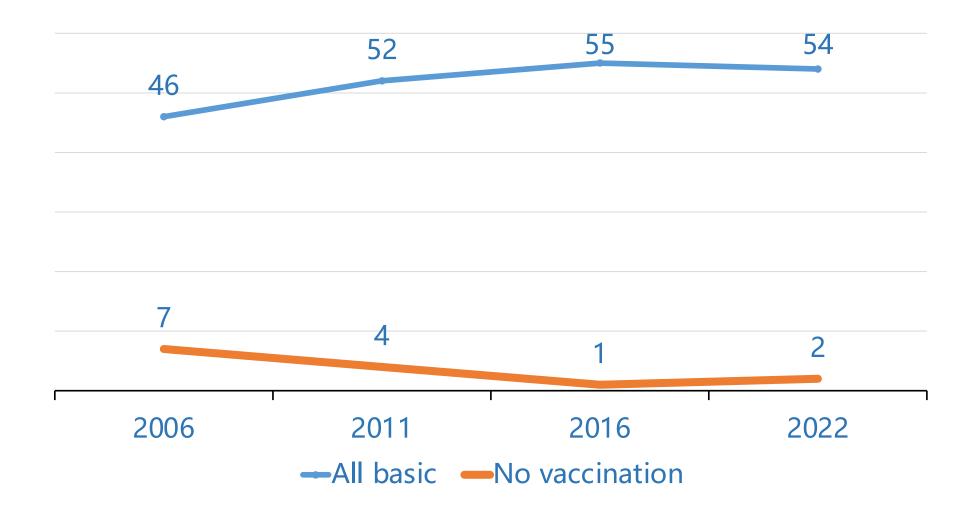
Percent of children 12-23 months vaccinated





Trends in Basic Vaccination Coverage

Percent of children age 12-23 months with all basic vaccinations

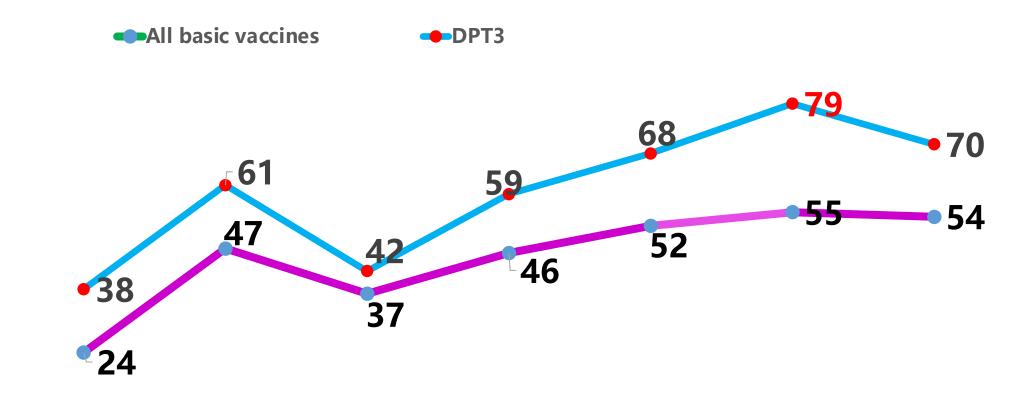




Trends in Basic Vaccination Coverage

2022 Uganda Demographic Health Survey

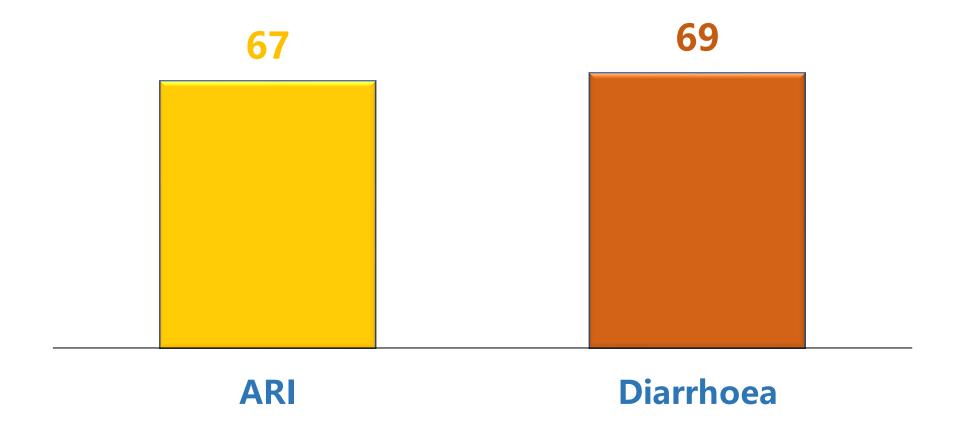
Percent of children aged 12-23 months with all basic vaccinations



Childhood illness

2022 Uganda Demographic Health Survey

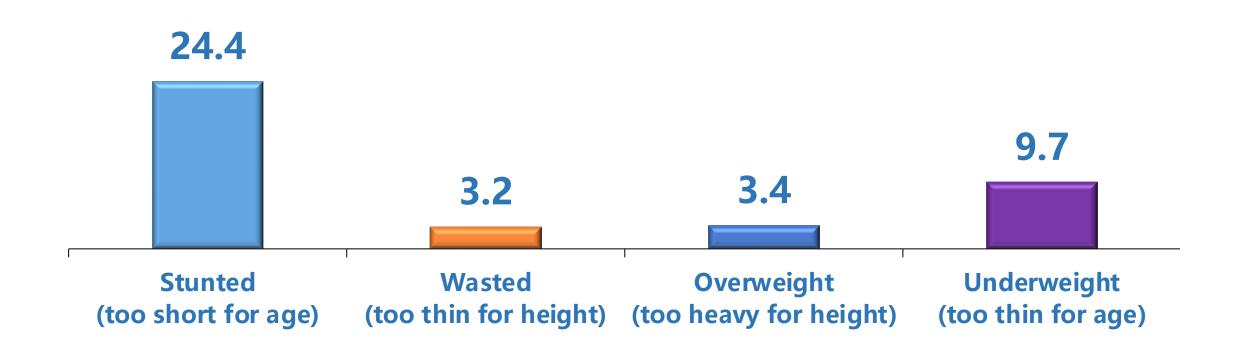
Among children under 5 with symptoms of acute respiratory infection (ARI), fever, or diarrhoea, percent for whom advice or treatment was sought from a health facility or provider



Nutritional Status of Children

2022 Uganda Demographic Health Survey

Percent of children under 5

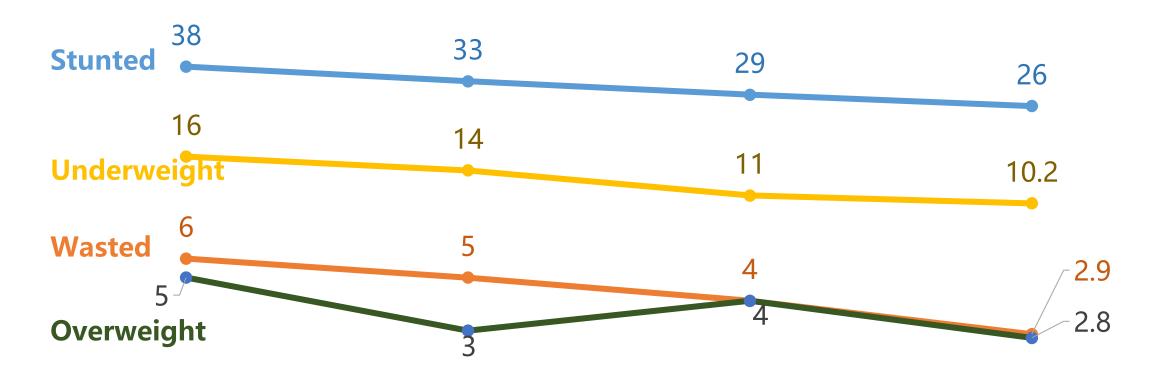




Trends in Nutritional Status of Children

2022 Uganda Demographic Health Survey

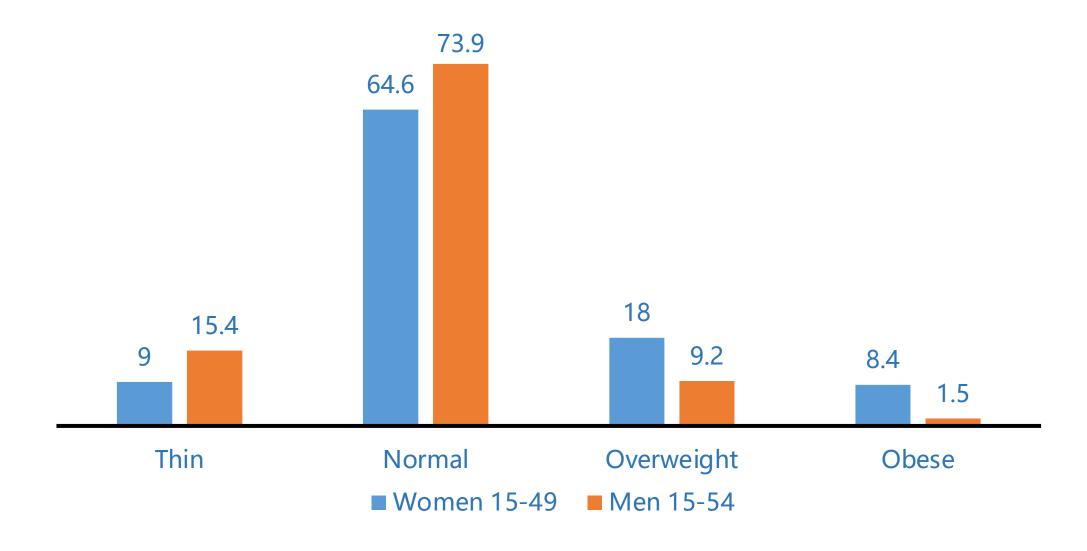
Percent of children under 6 -59 months



Trends in Nutritional Status of Women and men

2022 Uganda Demographic Health Survey

Percent of women aged 15-49 and men aged 15-54

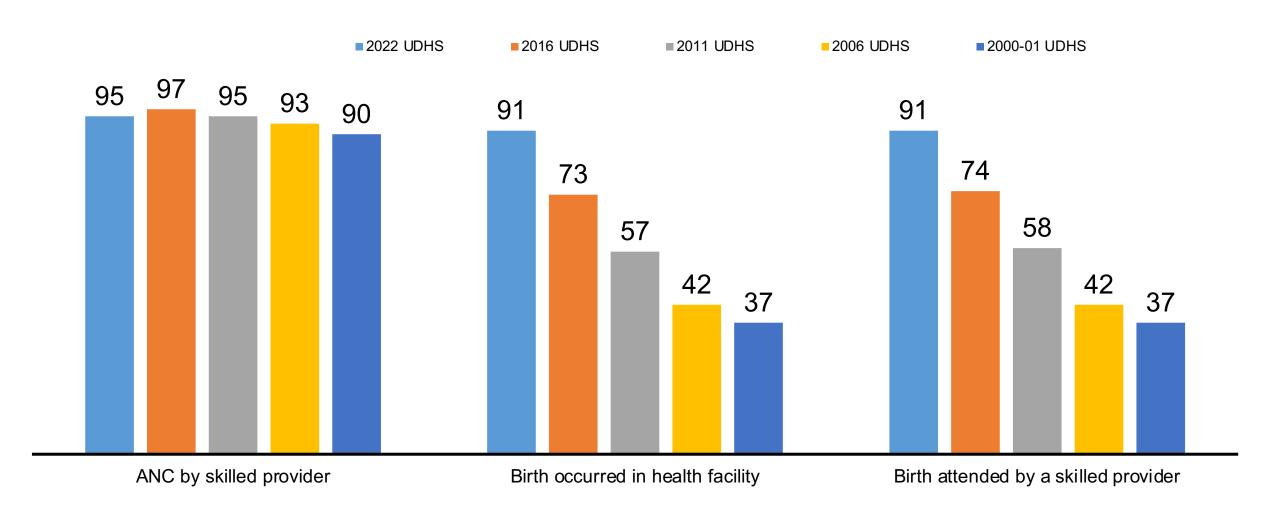




Trends in maternal health care coverage

2022 Uganda Demographic Health Survey

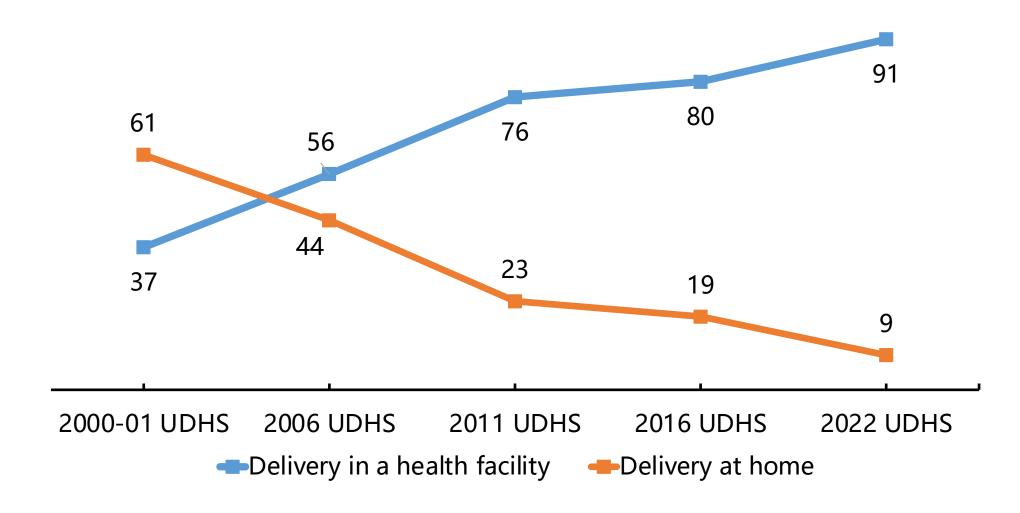
Percent of women age 15-49 with a live birth in the 5 years before the survey for most recent birth





Trends in place of delivery

Percent of live births in the 5-year period before the survey

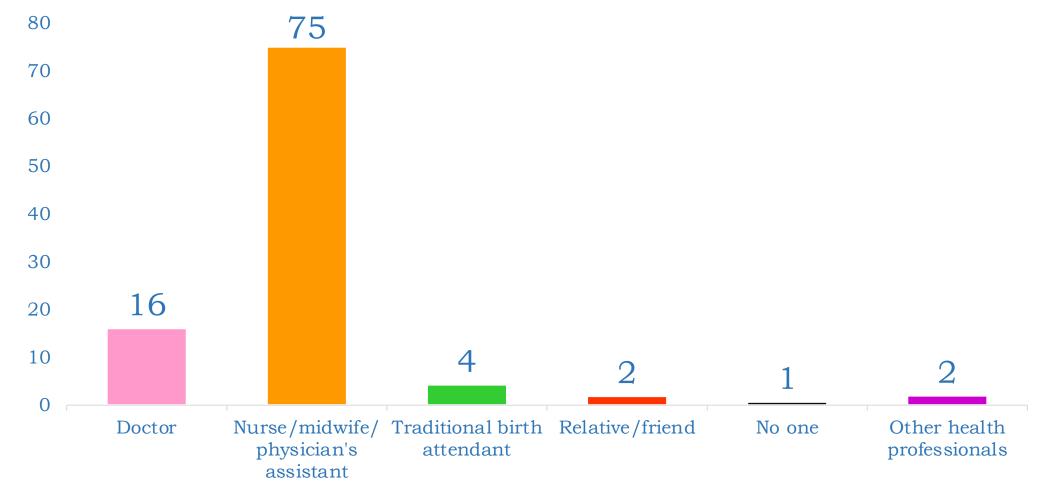




Assistance during delivery

2022 Uganda Demographic Health Survey

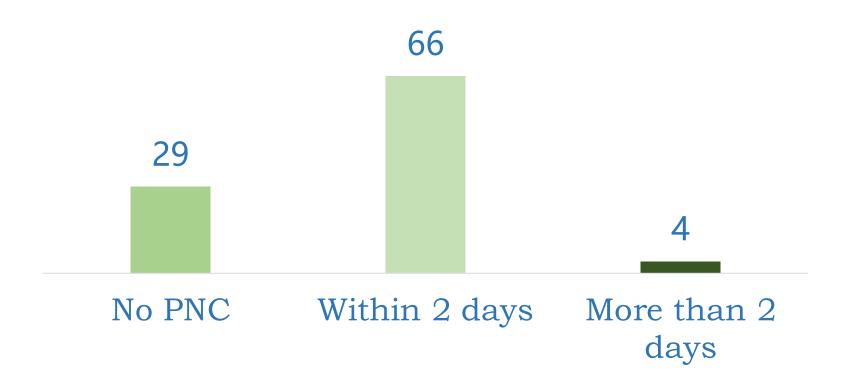
Percent distribution of live births in the 5-year period before the survey



^{*}Skilled provider includes doctor, nurse, midwife, and physician's assistant.

Timing of Postnatal Care (PNC) for Mother

Percent of live births in the 2-year period before the survey





HIV

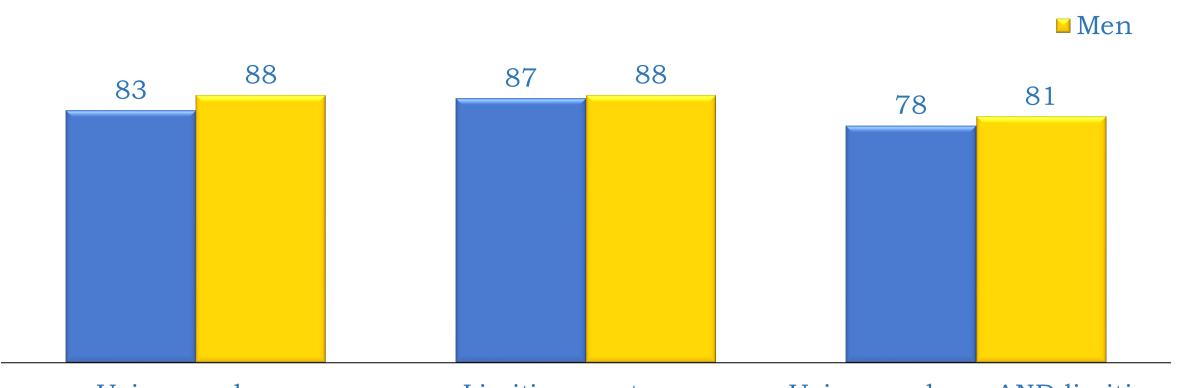


Knowledge of HIV Prevention Methods

2022 Uganda Demographic Health Survey

■ Women

Percent of women and men aged 15-49 who know that HIV can be prevented by:

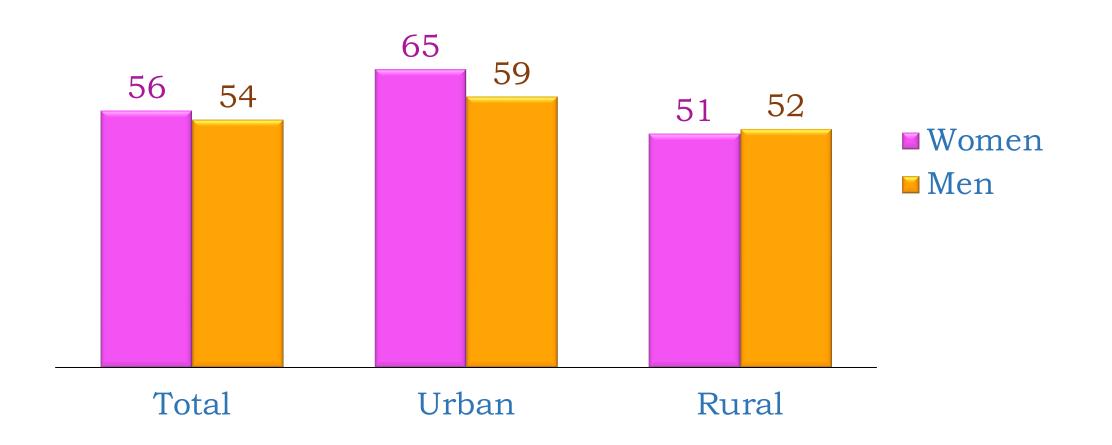


Using condoms

Limiting sex to one uninfected partner

Using condoms AND limiting sex to one uninfected partner

Percent of women and men age 15-24 with comprehensive knowledge* of HIV



SEXUAL VIOLENCE

2022 Uganda Demographic Health Survey

Percent of women age 15-49

16 11

Ever experienced sexual violence

Experienced sexual violence in the last 12 months



Maternal Mortality Ratio

The 2022 UDHS asked women about the deaths of their siblings that occurred during pregnancy, delivery, or 42 days after delivery.

The maternal mortality ratio excludes deaths that were due to accident or violence.

The maternal mortality ratio for the seven-year period before the survey is **189 deaths per 100,000 live births**



Pregnancy-Related Mortality Ratio

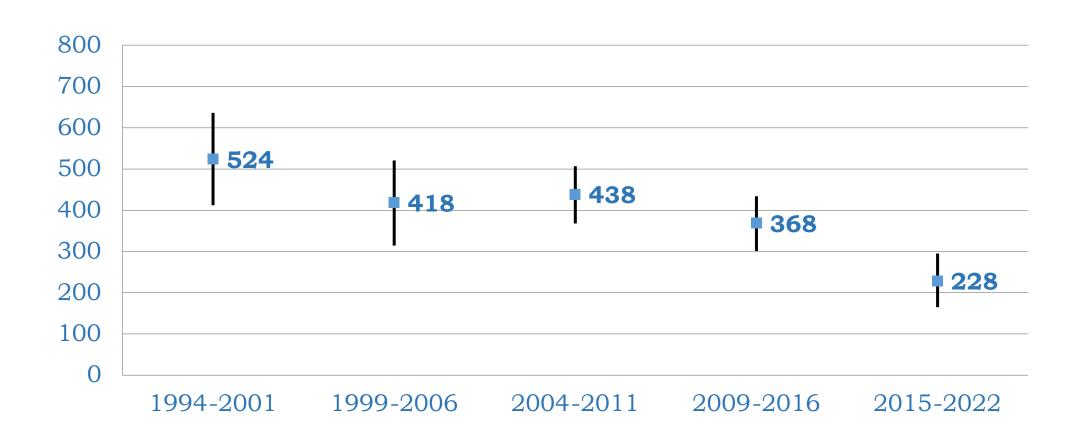
The pregnancy-related mortality ratio includes all deaths in this period irrespective of the cause of death.

The pregnancy-related mortality ratio for the 7-year period before the survey is 185 deaths per 100,000 live births

Trends in Pregnancy-Related Mortality Ratio

2022 Uganda Demographic Health Survey

Pregnancy-related deaths per 100,000 live births



Trends in Maternal Mortality Ratio

2022 Uganda Demographic Health Survey

Maternal Mortality Ratio per 100,000 live births



(7 years preceding the 2006

UDHS)

(7 years preceding the

2016 UDHS)



Key Findings

- ➤ Women have an average of **5.2** children.
- ➤ Infant mortality rate is 36 deaths per 1,000 live births and under-5 mortality rate is 52 deaths per 1,000 live births.
- >91% of births were **delivered** in a health facility.
- > 54% of children received all basic vaccinations.
- > 26% of children under 5 are stunted.



www.ubos.org





ubos@ubos.org





Uganda Bureau of Statistics



UbosUg





FOLLOW UBOS

